PaySpan: A Faster, Easier Way to Get Paid



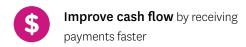


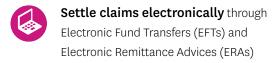
Ambetter from MHS offers PaySpan Health, a free solution that helps providers transition into electronic payments and automatic reconciliation.

Set up your PaySpan Health account today! Follow these easy steps:

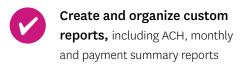
- 1. Get started by visiting PaySpanHealth.com.
- Call 1-877-331-7154 to get your unique registration code.
 To begin registering, enter your PIN, TIN or EIN, and NPI.
 Click Start Registration and enter the requested information.
 Once complete, click Confirm.
- 3. Within a few business days, you will receive a deposit of less than \$1 from PaySpan Health. Follow these steps to complete registration:
 - · Log in to PaySpan Health and click Payments.
 - Click the Account Verification link to the left side of the screen.
 - Enter the amount of deposit in this format: 0.00.

Congratulations! Your registration is complete.





Eliminate re-keying of remittance data by choosing how you want to receive remittance details



Maintain control over bank accounts by routing EFTs to the bank account(s) of your choice

Match payments to advices quickly and easily re-associate payments with claims

Manage multiple payers, including any payers that are using PaySpan to settle claims



For PaySpan Health registration assistance, call 1-877-331-7154 or email providersupport@payspanhealth.com.

Ambetter.mhsindiana.com